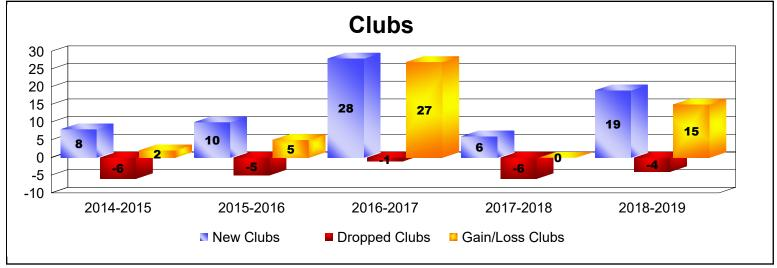
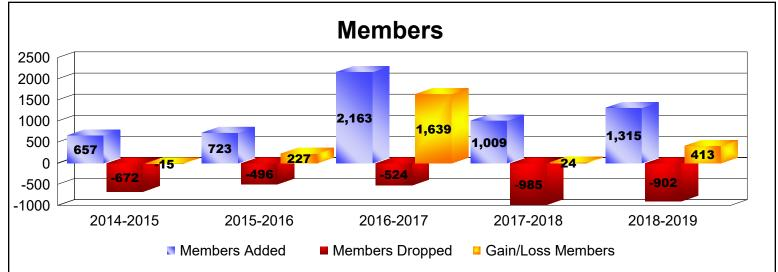
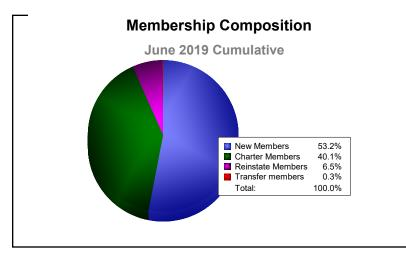
District 318 D

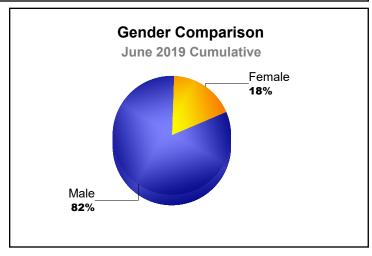
As of June 2019 Cumulative

Year	New Clubs	Dropped Clubs	Gain/ Loss Clubs	New Members	Charter Members	Reinstate Members	Transfer Members	Total Member Added	Total Members Dropped	Gain/ Loss Members
2014-2015	8	-6	2	319	268	65	5	657	-672	-15
2015-2016	10	-5	5	366	307	43	7	723	-496	227
2016-2017	28	-1	27	1279	780	89	15	2163	-524	1639
2017-2018	6	-6	0	697	231	74	7	1009	-985	24
2018-2019	19	-4	15	699	527	85	4	1315	-902	413
Average	14	-4	10	672	423	71	8	1173	-716	458









MBR0065 Page 1 of 1 10/23/2019 1:29:20PM